







■ Features

- Universal AC input / Full range (up to 305VAC)
- · Built-in active PFC function
- No load power consumption <0.5W at remote OFF
- · High efficiency up to 96%
- -40°C ~ +70°C wide operating range
- Protections: Short circuit / Over current / Over voltage / Over temperature
- · Fanless design, cooling by free air convection
- IP67 / IP65 design for indoor or outdoor installations
- Withstand 5G vibration test
- Three in one dimming function (0~10Vdc or PWM signal or resistance)
- LED indicator for power on (A-Type)
- Suitable for dry / damp / wet location
- 5 years warranty (Note.10)

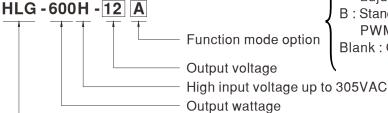
Applications

- · LED street lighting
- LED high-bay lighting
- · Parking space lighting
- LED searchlight
- LED fishing lamp

Description

HLG-600H series is a high performance dustproof and waterproof AC-to-DC LED power supply up to 600W. The fully-potted silicone and the aluminum case facilitate the heat dissipation. Above all, it delivers the efficiency up to 96% that tops the LED power supply field. Other features include the wide working temperature range between -40 $^{\circ}$ C and +70 $^{\circ}$ C, the fan-less design, the adjustable output voltage and current, the surge susceptibility up to 4KV (EN61000-4-5), low no-load power consumption (<0.5W) at remote OFF and workable for 277VAC input. These attributes all make HLG-600H the fit for the indoor/outdoor LED lighting application requiring remarkable reliability.





Series name

- A: Standard model, IP65, Vo and Io level can be adjusted through internal potentiometer.
- B: Standard model, IP67, Io adjustable with 0~10Vdc, PWM signal or resistance.

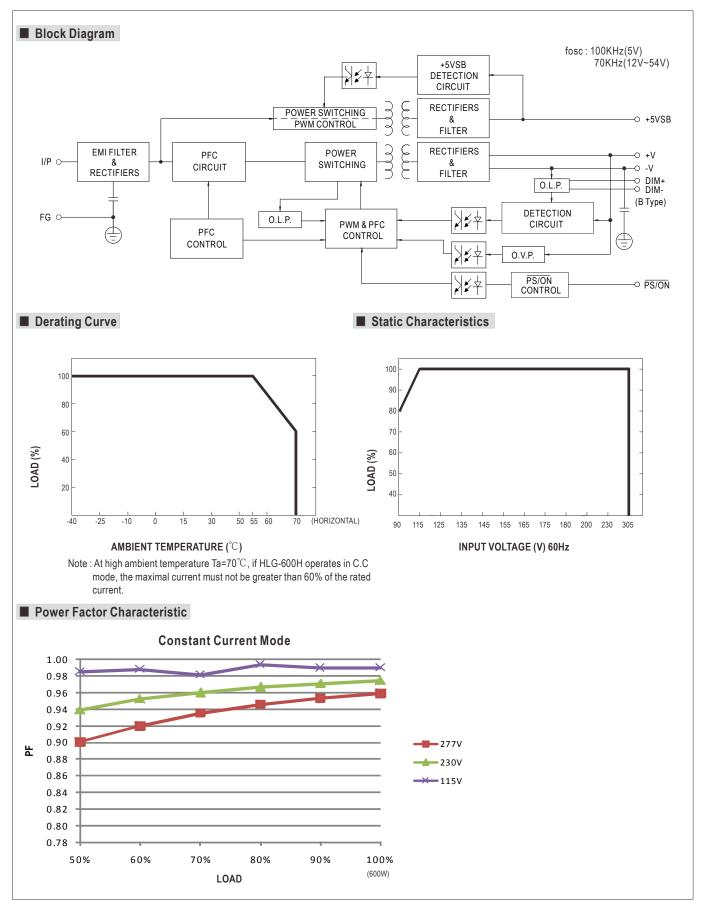
Blank: Optional model, IP67, with fixed Vo and Io



SPECIFICATION

MODEL			HLG-600H-12	HLG-600H-15	HLG-600H-20	HLG-600H-24	HLG-600H-30	HLG-600H-36	HLG-600H-42	HLG-600H-48	HLG-600H-54			
	DC VOLTAGE		12V	15V	20V	24V	30V	36V	42V	48V	54V			
	CONSTANT CURRENT REGION Note.4			7.5 ~ 15V	10 ~ 20V	12 ~ 24V	15 ~ 30V	18 ~ 36V	21 ~ 42V	24 ~ 48V	27 ~ 54V			
	RATED CURRENT		40A	36A	28A	25A	20A	16.7A	14.3A	12.5A	11.2A			
	RATED POWER		480W	540W	560W	600W	600W	601.2W	600.6W	600W	604.8W			
	RIPPLE & NOISE (max.) Note.2			150mVp-p	150mVp-p	150mVp-p	200mVp-p	250mVp-p	250mVp-p	250mVp-p	350mVp-p			
	VOLTAGE ADJ. RANGE Note.6					20.4 ~ 25.2V				40.8 ~ 50.4V				
OUTPUT	CURRENT ADJ. RANGE VOLTAGE TOLERANCE Note.3				l .		20.0 ~ 31.00	30.0 ~ 37.00	33.7 ~ 44.10	40.0 ~ 30.4 V	45.9 ~ 50.7			
OUIPUI			Can be adjusted by internal potentiometer A type only 20 ~ 40A											
							±1.0%	±1.0%	±1.0%	±1.0%	±1.0%			
			±3.0%	±2.0%	±1.5% ±0.5%	±1.0%	±0.5%	±0.5%	±0.5%		±0.5%			
	LINE REGULATIO		±0.5% ±2.0%	±0.5% ±1.5%		±0.5%		±0.5%	±0.5%	±0.5%	±0.5%			
					±1.0%	±0.5%	±0.5%			±0.5%	±0.5%			
			500ms, 80ms			C								
	HOLD UP TIME (T		15ms at full lo											
	VOLTAGE RANGE		90 ~ 305VAC	127 ~ 431	IVDC									
	FREQUENCY RAN		47 ~ 63Hz	(A.O. DE . O. O	2001/40 55 5	00/0771/10	(111 1 / 121		F (2)		`			
	POWER FACTOR (Typ.)						full load (Pleas				e)			
	TOTAL HARMONIC					1	AC input and c				000/			
INPUT	EFFICIENCY	230VAC	92%	93.5%	94.5%	95%	95%	95.5%	96%	96%	96%			
	(Typ.)	277VAC	92.5%	93.5%	94.5%	95%	95%	95.5%	96%	96%	96%			
	AC CURRENT (Typ.)		7A / 115VAC 3.3A / 230VAC 2.9A / 277VAC											
	INRUSH CURRENT(Typ.)		COLD START 70A(twidth=1000μs measured at 50% Ipeak) at 230VAC											
	LEAKAGE CURRENT		<pre><0.75mA / 277VAC</pre>											
	OVER CURRENT	Note.4	95 ~ 108%											
			Protection type: Constant current limiting, recovers automatically after fault condition is removed											
PROTECTION	SHORT CIRCUIT		Constant current limiting, recovers automatically after fault condition is removed											
	OVER VOLTAGE		13 ~ 16V	16.5 ~ 20.5V		26 ~ 30V	1	39.5 ~ 43.5V	46 ~ 50V	52.5 ~ 56.5V	59 ~ 63V			
			Protection type: Shut down o/p voltage, re-power on to recover											
	OVER TEMPERAT	TURE	Shut down o/p voltage, re-power on to recover											
FUNCTION	REMOTE ON/OFF CONTROL		· · · · · · · · · · · · · · · · · · ·											
	5V STANDBY		5VsB: 5V@0.5A; tolerance ±5%, ripple: 100mVp-p(max.)											
	WORKING TEMP.		-40 ~ +70°C (Refer to "Derating Curve")											
	WORKING HUMIDITY		20 ~ 95% RH non-condensing											
ENVIRONMENT	STORAGE TEMP., HUMIDITY		-40 ~ +85°C, 10 ~ 95% RH											
	TEMP. COEFFICIE	ENT	±0.03%/°C (0~60°C)											
	VIBRATION		10 ~ 500Hz, 5G 12min./1cycle, period for 72min. each along X, Y, Z axes											
	SAFETY STANDA	RDS Note.7	e.7 UL60950-1, UL8750, CSA C22.2 No. 250.13-12, ENEC EN61347-1, EN61347-2-13 independent, EN62384, IP65 or IP67 approve											
SAFETY &	WITHSTAND VOLTAGE		I/P-O/P:3.75KVAC I/P-FG:2KVAC O/P-FG:1.5KVAC											
EMC	ISOLATION RESIS	STANCE	I/P-O/P, I/P-FG, O/P-FG:100M Ohms / 500VDC / 25°C / 70% RH											
EIVIC	EMC EMISSION		Compliance to EN55015, EN55022(CISPR22) Class B, EN61000-3-2 Class C (≥50% load); EN61000-3-3											
	EMC IMMUNITY		Compliance to EN61000-4-2,3,4,5,6,8,11, EN61547, EN55024, light industry level (surge 4KV), criteria A											
	MTBF		76.9K hrs min. MIL-HDBK-217F (25°C)											
OTHERS	DIMENSION		280*144*48.5mm (L*W*H)											
	PACKING		3.9Kg; 4pcs/16.6Kg/0.9CUFT											
NOTE	2. Ripple & noise 3. Tolerance : inc 4. Constant curre reconfirm spec 5. Derating may 1 6. A type only 7. Safety and EM 8. Length of set to 9. The power sup complete insta	parameters NOT specially mentioned are measured at 230VAC input, rated load and 25°C of ambient temperature. ple & noise are measured at 20MHz of bandwidth by using a 12" twisted pair-wire terminated with a 0.1uf & 47uf parallel capacitor. lerance: includes set up tolerance, line regulation and load regulation. Instant current operation region is within 50%~100% rated output voltage. This is the suitable operation region for LED related applications, but please confirm special electrical requirements for some specific system design. Trating may be needed under low input voltages. Please check the static characteristics for more details.												

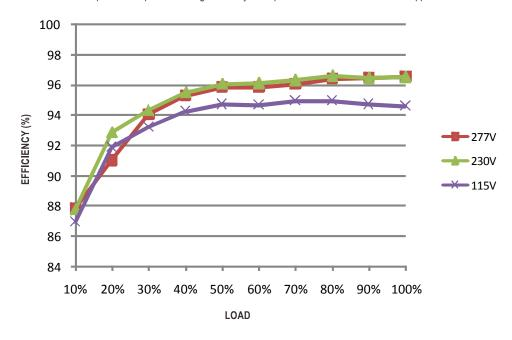






■ EFFICIENCY vs LOAD (54V Model)

HLG-600H series possess superior working efficiency that up to 96% can be reached in field applications.

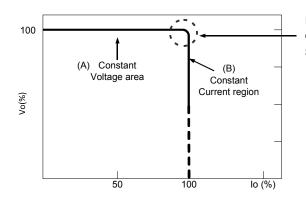


■ DRIVING METHODS OF LED MODULE

There are two major kinds of LED drive method "direct drive" and "with LED driver".

A typical LED power supply may either work in "constant voltage mode (C.V) or constant current mode (C.C)" to drive the LEDs.

Mean Well's LED power supply with C.V+ C.C characteristic can be operated at both C.V mode (with LED driver, at area (A) and C.C mode (direct drive, at area (B).



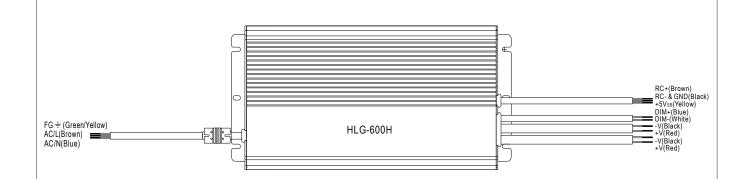
Typical LED power supply I-V curve

In the constant current region, the highest voltage at the output of the driver depends on the configuration of the end systems.

Should there be any compatibility issues, please contact MEAN WELL.



■ DIMMING OPERATION (for B Type only)



- Built-in 3 in 1 dimming function, IP67 rated. Output constant current level can be adjusted through output cable by connecting a resistance or 0 ~ 10V dc or 10V PWM signal between DIM+ and DIM-.
- ※ Please DO NOT connect "DIM-" to "-V".
- ※ Reference resistance value for output current adjustment (Typical)

Resistance value	Single driver	Short	10K Ω	20K Ω	30 K Ω	$40 \mathrm{K}\Omega$	50K Ω	60 K Ω	70 K Ω	$80 \mathrm{K}\Omega$	90KΩ	$100 \text{K}\Omega$	OPEN
	Multiple drivers (N=driver quantity for synchronized dimming operation)	Short	10K Ω/N	20K Ω /N	30K Ω/N	40K Ω/N	50K Ω /N	60K Ω/N	70K Ω /N	80K Ω/N	90K Ω/N	100K Ω/N	
Percentage of rated current		0%	10%	20%	30%	40%	50%	60%	70%	80%	90%	100%	95%~108%

3% 0 ~ 10V dimming function for output current adjustment (Typical)

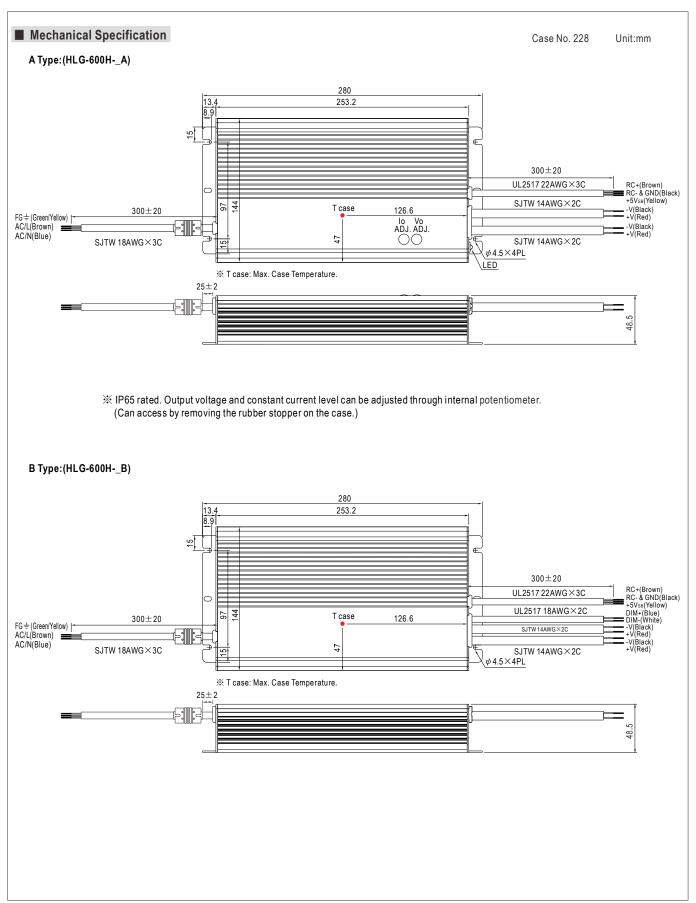
Dimming value	0V	1V	2V	3V	4V	5V	6V	7V	8V	9V	10V	OPEN
Percentage of rated current	0%	10%	20%	30%	40%	50%	60%	70%	80%	90%	100%	95%~108%

¾ 10V PWM signal for output current adjustment (Typical): Frequency range: 100Hz ~ 3KHz

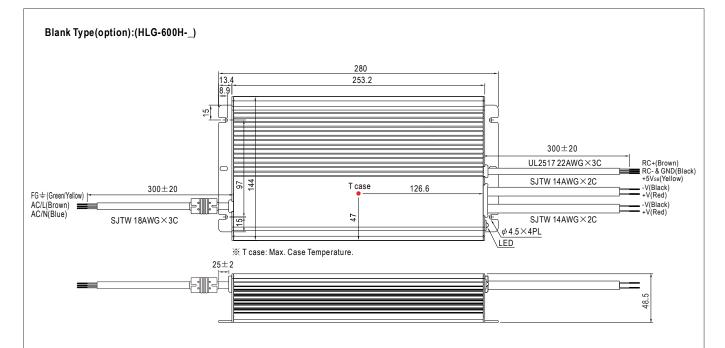
Duty value	0%	10%	20%	30%	40%	50%	60%	70%	80%	90%	100%	OPEN
Percentage of rated current	0%	10%	20%	30%	40%	50%	60%	70%	80%	90%	100%	95%~108%

% Direct connecting to LEDs is suggested, but is not suitable for using additional drivers.









■ Installation Manual

Please refer to: http://www.meanwell.com/webnet/search/InstallationSearch.html